

User manual

SPORT OPEN EAR HEADSET



Index

1. How to wear

1.1 how to wear the headset

2. Contents

2.1 Inside the box

3. Features

3.1 Specifications of the headset

4. How to use

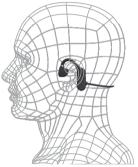
- 4.1 Power on
- 4.2 Bluethooth connect
- 4.3 Power Off
- 4 4 Answer call
- 4.5 End call
- 4.6 Reject call
- 4.7 Play/pauze music
- 4.8 Voice assistent
- 4.9 Reset
- 4.10 Low Battery
- 4.11 Charge

5. Attentions

5.1 Read before use



1. How to wear



Picture 1.

Place the headset over your ears as shown in Picture 1.



2. Contents



1x- User manual



1x- AXIWI SPORT-250



1x- USB Charging cable

3. Features

Model: AXIWI SPORT-250 Type: Open Ear Bluetooth

BT version: 5.0 EDR Frequency: 20HZ- 20kHz Conn. Distance: 10-15 meters

Mic. Sensivity: -42 dB

Battery:

120 mAh Play time: 5 Hours (80% volume)

Call time: 6 Hours Standby time: 300 Hours

Charging time: 1.5 Hours (not more than

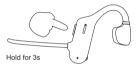
DV 5V)



4. How to use

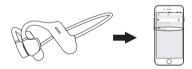
4.1 Power On

Press the power button for 3 sec. until the light flashes green and white.



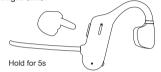
4.2 Bluetooth connect

Open your device's bluetooth menu and select 'KIWI direct'.



4.3 Power Off

Press and hold the power button for 5 sec. until light dims.



4.4 Answer call

Press the power button 1x.



4.5 End call

Press the power button 1x.



4.6 Reiect call

Press the power button 2x (double press)



4.7 Play/pause music

Press the power button 1x (when playing music)



4.8 Activate voice assistent

Press the power button 3x (triple click quickly)



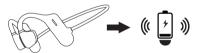
4.9 Reset

Hold the power button for 25 sec.



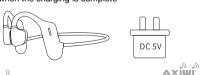
4.10 Low battery

When the battery level is lower than 10%. every 30sec. there will be 3 short beeps.



4.11 Charge the headset

Charge the headset using a DC 5V USB adapter. Adapters higher than DC 5V will cause damage to the headset. The LED will turn from green to white when the charging is complete



5. Attentions

- 1. Listening to loud music for a long period of time can cause descomfort. Please use medium volume if possible.
- 2. Using a headset will effect your perception of the surroundings. Pay more attention when using a headset
- 3. Do not modify the headset. They may cause damage.
- 4. Do not immerse the headset under water.
- 5. Keep the headset away from fire, hydration and high pressure equipement.
- 6. Not suitable for children under 3 years old. Contains smaal parts.
- 7. Do not classify it as household waste. Please send to your local electrical recycling station.

NOTE: The company does not assume any responsibility for the loss of personal property by the violation of the above attentions

